We understand how important it is that you make the right choice when selecting your Wheelchair Accessible Vehicle.

This is why we provide free, no obligation home demonstrations where our experienced advisors will happily offer all the help and support you require to make your decision.



UK Wide...

Our team of specialist advisors and engineers travel the length and breadth of the UK providing:

- Free home demonstrations
- Nationwide home deliveries
- Unrivalled customer aftercare support

Visit our website...

www.bristolstreetversa.com

Find out more...

Call: 0330 108 7348

Corporate Sales

Our full range of wheelchair accessible vehicles are available to purchase as an addition to your fleet, whether you are a health professional, school, or charity.

We also recommend our vehicles as practical and flexible taxi solutions. Visit the Corporate section on our website for more information or call 0344 659 4988.

Registered Address

Carlinghow Mills, 501 Bradford Road, Batley, West Yorkshire, WF17 8LL





Looking for the perfect Wheelchair Accessible Vehicle?







Friendly and Experienced Team





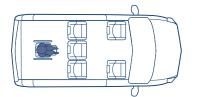


[CO01_100120ER] Versa - Mini Range Brochure Amend 180620.indd 1

Ford Connect



A real 'car-like' WAV having the exact same fascia as the Ford Focus. Offering the perfect mix of styling and practicality.



Standard Seating: 5 seats + 1 wheelchair

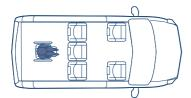
Maximum Seating: 5 seats + 1 wheelchair

Entry height: 1,380 mm

Volkswagen Caddy



Forever a favourite, the Caddy Maxi Life has classic styling & reliability from Volkswagen combined with practical seating for 5 + wheelchair user.



Standard Seating: 5 seats + I wheelchair

1.385 mm

Manual Ramp

Entry height:

Wheelchair access:

Maximum seating when wheelchair user not travelling: 7 seats

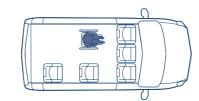
Wheelchair access: Manual Ramp

Transmissions available: Manual or Automatic Transmissions available: Manual or Automatic Fuel Types available: Diesel Fuel Types available: Diesel

Volkswagen Transporter



Offering very similar features to the equivalent Renault Trafic in terms of practicality, the Transporter is a popular WAV for its exterior styling and interior 'car-like' cab design.



4 seats + I wheelchair Standard Seating:

Maximum Seating: 8 seats + I wheelchair Maximum seating when

Entry height: 1,235 mm Wheelchair access: Electric Tail Lift

wheelchair user not travelling: 9 seats

Fuel Types available: Diesel

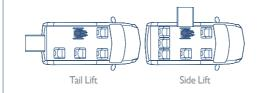
Transmissions available: Manual or Automatic

Layout shown includes one optional extra rear seat. Extra wheelchair positions available.

Volkswagen Caravelle



The most stylish and luxurious WAV available. Offering a beautifully designed interior and refined driving, but without compromising the practicalities required from a WAV.



Standard / Maximum 4 seats + I wheelchair (Tail Lift) Seating: 6 seats + I wheelchair (Side Lift)

Maximum Seating 6 seats (Tail Lift) or when wheelchair user 7 seats (Side Lift) not travelling:

Entry height: Tail: 1,228 mm Side: 1,230 mm

Electric Tail Lift Wheelchair access: or Electric Side Lift

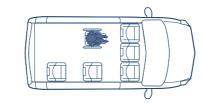
Transmissions available: Automatic Fuel Types available: Diesel

Extra wheelchair positions available.

Renault Trafic



The WAV that allows extra seating, extra storage or additional wheelchair positions, without having to move into the Large vehicle category. Hugely popular for its versatility.



Standard Seating: 4 seats + I wheelchair

Maximum Seating: 8 seats + I wheelchair Maximum seating when wheelchair user not travelling: 9 seats

Entry height: 1.265 mm

Wheelchair access: Electric Tail Lift

Transmissions available: Manual or Automatic Fuel Types available: Diesel

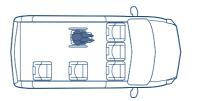
Notes:

Layout shown includes one optional extra rear seat. Extra wheelchair positions available.

Renault Master



The best headroom of any WAV on the market with maximum flexibility for extra seating, extra storage and multiple wheelchair positions. The Renault Master is perfect for almost every family situation.



Standard Seating: 4 seats + I wheelchair

8 seats + I wheelchair Maximum Seating: Maximum seating when

wheelchair user not travelling: 9 seats

1.565 mm Entry height: Wheelchair access: Electric Tail Lift

Transmissions available: Manual or Automatic

Fuel Types available: Diesel

Layout shown includes one optional extra rear seat. Extra wheelchair positions available.



18/06/2020 15:13

*All vehicles are available to buy or on the Motability scheme. Finance is available on all of our vehicles at 9.9% APR representative. We act as a credit broker and we are not a lender. Finance subject to status and acceptance by approved finance companies. We will introduce you to a limited number of lenders who may be able to help finance your purchase. These lenders may or may not pay us for the introduction. A guarantee may be required. Terms and conditions apply

[CO01_100120ER] Versa - Mini Range Brochure Amend 180620.indd 2